

DAILY SPICES REPORT

3 Dec 2024

- JEERA
- DHANIYA
- TURMERIC



Kedia Stocks & Commodities Research Pvt. Ltd.



Research Advisory | White Labelling | Digital Marketing

Daily Spices Update

03 Dec 2024

NCDEX Future Market Update

Commodity	Expiry	Open	High	Low	Close	% Change
TURMERIC	20-Dec-24	13,528.00	13,552.00	13,138.00	13,218.00	-2.46
TURMERIC	17-Apr-25	14,600.00	14,656.00	14,000.00	14,314.00	-1.78
JEERA	20-Dec-24	25,100.00	25,480.00	24,855.00	25,340.00	0.34
JEERA	20-Jan-25	24,700.00	25,075.00	24,670.00	24,875.00	0.26
DHANIYA	20-Dec-24	7,838.00	7,972.00	7,812.00	7,888.00	0.97
DHANIYA	20-Jan-25	7,900.00	8,098.00	7,874.00	7,972.00	1.37

Spot Market Update

Commodity	Place	Price	% Chg
Jeera	उंझा	24,898.40	0.1
Jeera	जोधपुर	25,200.00	0.2
Dhaniya	गोंडल	7,855.35	0.14
Dhaniya	कोटा	7,959.55	0.98
Turmeric (Unpolished)	निजामाबाद	13,266.05	-1.09
Turmeric (Farmer Polished)	निजामाबाद	13,916.80	-1.43

Currency Market Update

KEDIA ADVISORY

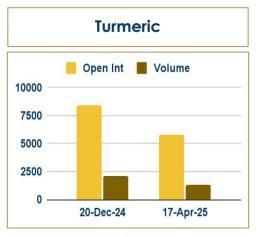
Currency	Country	Rates
USDINR	India	84.78
USDCNY	China	7.29
USDBDT	Bangladesh	119.89
USDHKD	Hongkong	7.78
USDMYR	Malaysia	4.47
USDAED	UAE	3.67
EURUSD	Europe	1.05

Open Interest Snapshot

Commodity	Expiry	% Change	% Oi Change	Oi Status
TURMERIC	20-Dec-24	-2.46	-1.47	Long Liquidation
TURMERIC	17-Apr-25	-1.78	0.09	Fresh Selling
JEERA	20-Dec-24	0.34	-8.36	Short Covering
JEERA	20-Jan-25	0.26	20.64	Fresh Buying
DHANIYA	20-Dec-24	0.97	-3.34	Short Covering
DHANIYA	20-Jan-25	1.37	13.84	Fresh Buying

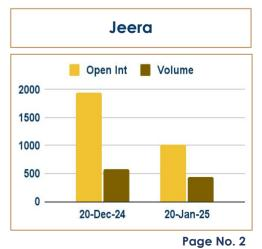
OI & Volume Chart

Dhaniya



Disclaimer: http://bit.ly/2ziDavw

Open Int Volume 15000 10000 5000 0 20-Dec-24 20-Jan-25



/kediaadvisory



in @kediaadvisory

@kediaadvisory



Technical Snapshot



BUY JEERA DEC @ 25100 SL 24800 TGT 25500-25800. NCDEX



-465.00

Observations

Jeera trading range for the day is 24600-25860.

Jeera gained as sowing has been delayed in Gujarat and Rajasthan on weather issues.

Higher day temperatures in the past few weeks has impacted the seeding of jeera and has also led to poor germination in various places.

In Gujarat, jeera sowing has taken place in only 57,915 hectares till November 25 during the rabi 2024-25 cropping season.

In Unjha, a major spot market, the price ended at 24898.4 Rupees gained by 0.1 percent.

Trading Levels

Commodity	Expiry	Close	R2	R1	PP	S 1	S2
JEERA	20-Dec-24	25,340.00	25860.00	25610.00	25230.00	24980.00	24600.00
JEERA	20-Jan-25	24,875.00	25270.00	25070.00	24870.00	24670.00	24470.00

Disclaimer: http://bit.ly/2ziDavw







KEDIA ADVISORY

Technical Snapshot



BUY DHANIYA DEC @ 7850 SL 7750 TGT 7950-8050. NCDEX



84.00

Observations

Dhaniya trading range for the day is 7730-8050.

Dhaniya gains driven by the opening of export markets and consistent demand driven by domestic purchases.

Sowing has been delayed due to excessive soil moisture, limiting future supply.

Lower carryover stocks at production centers further tighten the market.

In Gondal, a major spot market, the price ended at 7855.35 Rupees gained by 0.14 percent.

Trading Levels

Commodity	Expiry	Close	R2	R1	PP	S 1	S2
DHANIYA	20-Dec-24	7,888.00	8050.00	7968.00	7890.00	7808.00	7730.00
DHANIYA	20-Jan-25	7,972.00	8206.00	8090.00	7982.00	7866.00	7758.00

Disclaimer: http://bit.ly/2ziDavw









KEDIA ADVISORY

Technical Snapshot



BUY TURMERIC DEC @ 13000 SL 12700 TGT 13300-13500. NCDEX



MERIC APR-DEC

1096.00

Observations

Turmeric trading range for the day is 12888-13716.

Turmeric dropped on profit booking after prices rose on strong buying activity amid reports of low supplies.

Turmeric arrivals rose to 9,030 bags from 7,965 bags in the previous session.

Although crop acreage has improved, delay in harvesting due to prolonged rains may impact the timelines of fresh supplies.

In Nizamabad, a major spot market, the price ended at 13916.8 Rupees dropped by -1.43 percent.

Trading Levels

Commodity	Expiry	Close	R2	R1	PP	S1	S2
TURMERIC	20-Dec-24	13,218.00	13716.00	13466.00	13302.00	13052.00	12888.00
TURMERIC	17-Apr-25	14,314.00	14980.00	14648.00	14324.00	13992.00	13668.00

Disclaimer: http://bit.ly/2ziDavw

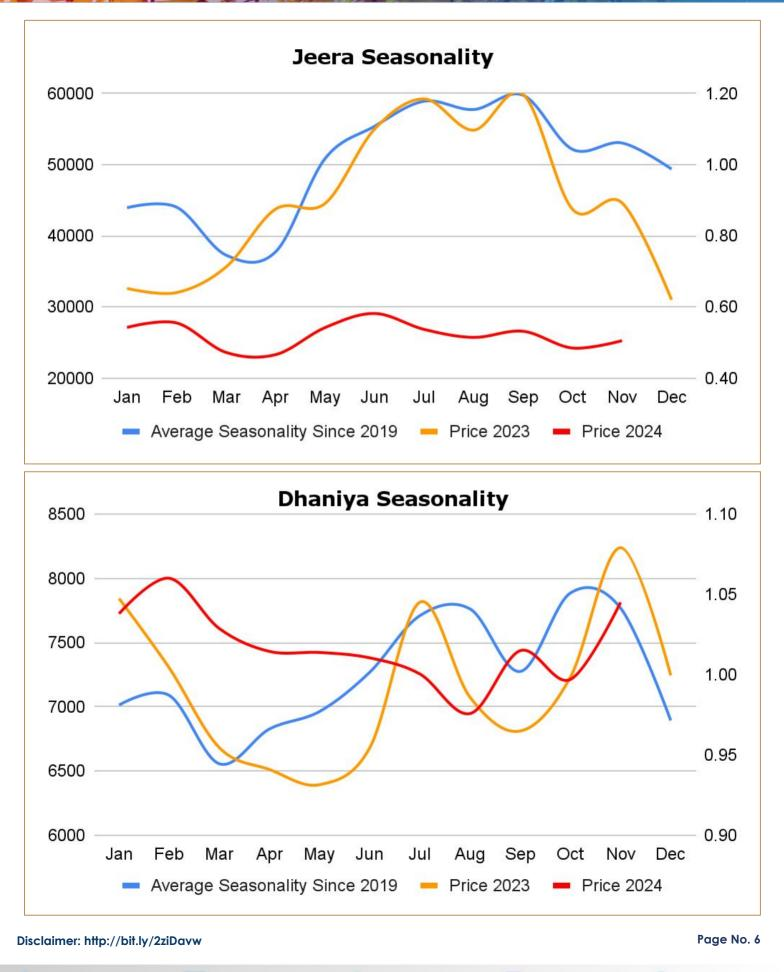






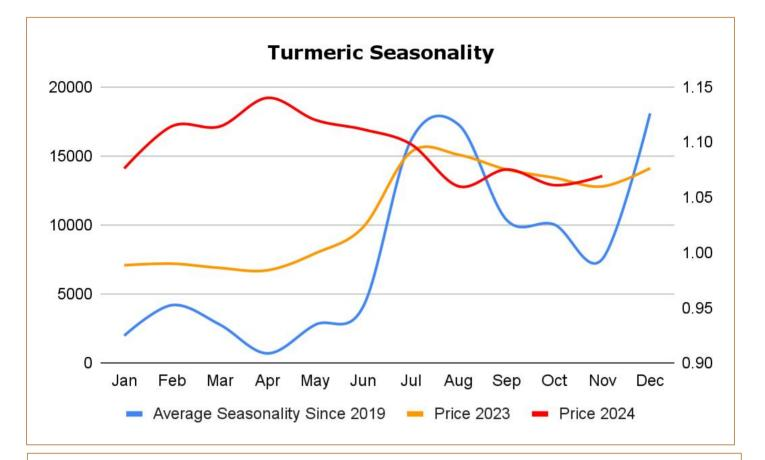
Seasonality

KEDIA ADVISORY



Seasonality 03 Dec 2024

KEDIA ADVISORY



USDINR Seasonality 85.00 -1.03 1.00 84.00 0.98 83.00 0.95 82.00 0.93 81.00 -0.90 Jul Aug Sep Apr May Jun Feb Mar Oct Nov Dec Jan Average Seasonality Since 2019 Price 2023 Price 2024

Disclaimer: http://bit.ly/2ziDavw



KEDIA ADVISORY

This Report is prepared and distributed by Kedia Stocks & Commodities Research Pvt Ltd. Our SEBI REGISTRATION NUMBER - INH000006156. for information purposes only. The recommendations, if any, made herein are expressions of views and/or opinions and should not be deemed or construed to be neither advice for the purpose of purchase or sale through KSCRPL nor any solicitation or offering of any investment /trading opportunity. These information/opinions/ views are not meant to serve as a professional investment guide for the readers. No action is solicited based upon the information provided herein. Recipients of this Report should rely on information/data arising out of their own investigations. Readers are advised to seek independent professional advice and arrive at an informed trading/investment decision before executing any trades or making any investments. This Report has been prepared on the basis of publicly available information, internally developed data and other sources believed by KSCRPL to be reliable. KSCRPL or its directors, employees, affiliates or representatives do not assume any responsibility for or warrant the accuracy, completeness, adequacy and reliability of such information/opinions/ views. While due care has been taken to ensure that the disclosures and opinions given are fair and reasonable, none of the directors, employees, affiliates or representatives of KSCRPL shall be liable for any direct, indirect, special, incidental, consequential, punitive or exemplary damages, including lost profits arising in any way whatsoever from the information/opinions/views contained in this Report. The possession, circulation and/or distribution of this Report may be restricted or regulated in certain jurisdictions by appropriate laws. No action has been or will be taken by KSCRPL in any jurisdiction (other than India), where any action for such purpose (s) is required. Accordingly, this Report shall not be possessed, circulated and/ or distributed in any such country or jurisdiction unless such action is in compliance with all applicable laws and regulations of such country or jurisdiction. KSCRPL requires such a recipient to inform himself about and to observe any restrictions at his own expense, without any liability to KSCRPL. Any dispute arising out of this Report shall be subject to the exclusive jurisdiction of the Courts in India.

DISCLAIMER

201 Int 11 11 11

KEDIA ADVISORY

KEDIA STOCKS & COMMODITIES RESEARCH PVT LTD

Mumbai, India SEBI REGISTRATION NUMBER - INH000006156 For more details, please contact: +91 93234 06035 / 96195 51022 Email: info@kediaadvisory.com

Regd.Off.: 1, 2, 3 & 4, 1st Floor, Tulip Bldg, Flower Valley Complex, Khadakpada Circle, Kalyan-(W), Mumbai-421301